



Natural beauty restored in one appointment







Natural beauty restored in one appointment

Initial LiSi Block: new lithium disilicate block for one appointment dentistry

Initial LiSi Block is a **fully crystallized lithium disilicate block** that delivers optimal physical properties without firing. This unique block features GC's proprietary **HDM** (High Density Micronization) **technology for CAD/CAM dentistry** to deliver high wear resistance, smooth margins and aesthetic final results. This makes it an ideal, time saving solution for single visit chairside treatments.



- Save time, as no firing is required
- Fully crystallized lithium disilicate
- Durable aesthetic & accurate margins
- Natural opalescence

Just Mill, Polish and Place

Initial LiSi Block can dramatically reduce process time: no need to fire, glaze, characterize and cool. This saves up to 40% in the time* required to create your restorations, also reducing the chair time for you and your patient. You just need to mill, polish and place!

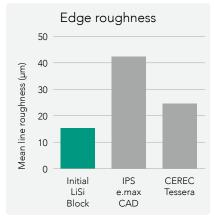
"Even if I love to characterize Initial LiSi Block, it is perfect to polish with only a few handles and in max 5 minutes. Therefore, it's a real & quick chairside solution."

Dr. Andreas Kurbad, Germany

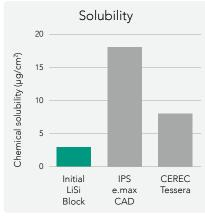
"Polishing Initial LiSi Block is easy and can be done in less than 2 minutes, with a high-quality final surface finish and aesthetic appearance. The time saving compared to a glaze firing is particularly interesting."

Dr. Christian Moussally, France

Durable aesthetics and smooth margins







Source: GC R&D, Japan, Data on file

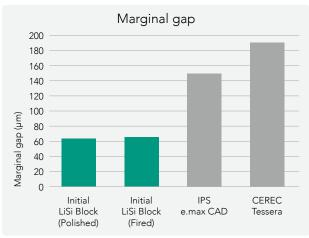
Source: GC R&D, Japan, Data on file

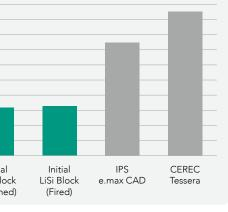
Source: GC R&D, Japan, Data on file

- Optimized acid and wear resistance to help preserve the aesthetics of your restorations over time.
- Excellent edge stability for smooth margins.

More accurate margins

Being fully crystallized before milling, Initial LiSi Block can be milled with smooth and accurate margins directly. Alternatively, it can be fired after staining and maintain great marginal accuracy.





Source: GC R&D, Japan, Data on file

Initial LiSi Block Initial LiSi Block IPS e.max CAD (Polished) (Stain & glaze fired)

Initial LiSi Block restoration under direct and indirect light

Natural opalescence

Initial LiSi Block is available in high translucency (HT) and low translucency (LT) and offers a natural opalescence in any light.

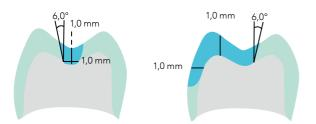
Choose your preferred finishing procedure

Courtesy of Dr. Javier Tapia Guadix, Spain Superior gloss can be obtained in few minutes by polishing only, and the restoration is then ready for luting.

For sophisticated aesthetic cases, remarkable results can be achieved with GC Initial Lustre Pastes ONE and Initial Spectrum Stains.**

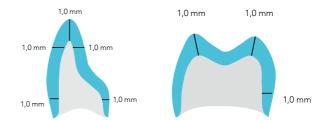
^{**} Higher temperature than the firing instruction may result in a change of the color of your restoration (higher value).

Preparation guidelines



Inlays / Onlays

- Cavity wall angle: 6° with long axis
- Shoulder preparation



Full crowns

- Wall angle: 6~10°taper
- Deep chamfer or round chamfer preparation

Cement recommendation

Adhesive luting is recommended for Initial LiSi Block. Both G-CEM ONE and G-CEM LinkForce from GC can be used for any type of indications using Initial LiSi Block.



Function meets aesthetics

"I'm totally excited about the natural opalescence and color matching of the HT version of Initial LiSi Block."





"I love the opalescence of Initial LiSi Block and as a consequence thereof the color stability and perfect matching."









Courtesy of MDT Christian Hannker & Dr. Christian Lampson, Germany







Courtesy of MDT Marco Muttone & Dr. Alessandro Iorio, Italy

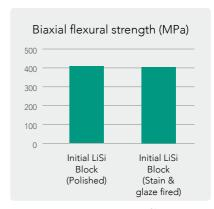
HDM technology for CAD/CAM dentistry



In 2016, with Initial LiSi Press, GC introduced HDM (High Density Micronization) technology, which uses equally dispersed lithium disilicate microcrystals to fill the entire glass matrix rather than using traditional larger size crystals. The clinical effectiveness of this technology has been proven after 5 years of clinical service¹⁾.


To bring fast solutions for one appointment dentistry, GC has further developed HDM technology for CAD/

CAM dentistry by optimizing the crystal size and glass matrix stiffness. Thanks to this new technology, good machinability, marginal integrity, polishability, and wear resistance are achieved at the same time. The result is a strong and easy-to-mill block that offers the same strength with or without firing.




Source: GC R&D, Japan, Data on file

Conventional lithium disilicate (IPS e.max CAD)



Source: GC R&D, Japan, Data on file

HDM technology for CAD/CAM (Initial LiSi Block)



Improved glass matrix stiffness for high mechanical strength

Smaller crystal for easy milling and high wear resistance

Workflow

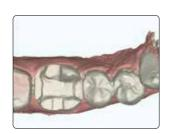
(Courtesy of Prof. Matteo Basso, Italy)



Prepare



Scan



Design



Mill



Polish or characterize



Condition



Cement



Final result



Ordering information

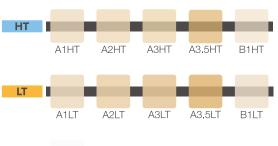


Ref. Shade A1 HT 10004844 10004956 A2 HT 10004957 A3 HT A3.5 HT 10037273 10004886 B1 HT 10004887 A1 LT 10004958 A2 LT 10004888 A3 LT 10037274 A3.5 LT 10004889 B1 LT 10037275 BL

Initial LiSi Block CEREC mandrel, size 14



Shade range



Bleach

BL

Related products



G-Multi PRIMERUniversal Primer



G-CEM ONE
Universal
self-adhesive
resin cement



Initial IQ
Lustre Pastes ONE
3-dimensional
paintable ceramic

GC EUROPE N.V.

Head Office Researchpark, Haasrode-Leuven 1240 Interleuvenlaan 33, B-3001 Leuven Tel. +32 16 74 10 00 Fax.+32 16 40 48 32

info.gce@gc.dental

https://www.gc.dental/europe

GC UNITED KINGDOM Ltd.

Coopers Court Newport Pagnell
Buckinghamshire
MK16 8JS
United Kingdom
Tel. +44 1908 218 999
Fax.+44 1908 218 900
info.uk@gc.dental
https://www.gc.dental/europe/en-GB

¹⁾ Cagidiaco EF, Sorrentino R, Pontoriero D, Ferrari M. 2020. A randomized controlled clinical trial on two types of lithium disilicate partial crowns. Am J Dent. 33(6):291-295.